Corning[®] Elplasia[®] Plates

CORNING


With the effectiveness of 3D spheroids in many areas of research including anti-cancer drug screening and *in vitro* tumor studies, the need for better methods to produce replicate spheroids of uniform size in mass quantities has emerged.

Corning Elplasia plates address this need by enabling researchers to generate a high density of spheroids in a scaffold-free model. Use Corning Elplasia plates to generate, culture, and analyze your spheroids all in a standard plate footprint. Corning Elplasia plates are available in multiple formats, two well geometry types, and two surface coatings.





Corning Elplasia round bottom plates with Corning Ultra-Low Attachment (ULA) surface



Corning Elplasia square bottom type adherent plates

Corning Elplasia Round Bottom Plates

Corning Elplasia round bottom plates are optimal for bulk spheroid formation, assay, expansion, and collection. Round bottom plates are available in 6-, 24-, and 96-well formats and all feature Corning Ultra-Low Attachment (ULA) surface. Corning ULA surface is a proprietary, animal-free, covalently bonded hydrogel surface that is hydrophilic and neutrally charged. The ULA surface promotes the formation and easy harvesting of anchorage-dependent scaffoldfree spheroids.

Corning Elplasia Square Bottom Type Plates

Corning Elplasia square bottom type plates feature a surface with optical qualities suited for image analysis, making them an ideal solution for clonal selection and high magnification imaging of very small clusters. Square bottom plates are plasma-treated for self-coating and are available in 6-, 24-, 96-, and 384-well formats.

Features and Benefits

Corning[®] Elplasia[®] plates are compatible with many cell types and may be used across many applications including:

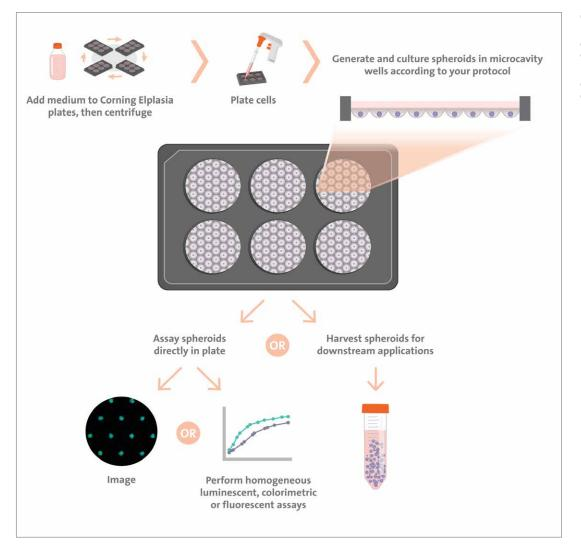
- Drug screening/High throughput screening
- Cancer/Tumor biology
- Stem cell biology
- Cell therapy research
- 3D tissue engineering

Key Features


- Available in two well geometry and surface coating options: round bottom type featuring Ultra Low Attachment (ULA) surface and square bottom type featuring a plasma-treated surface for self-coating
- Multiple format options: 6-, 24-, 96-, and 384-well
- Black opaque sidewalls that reduce well-to-well "cross-talk"
- Square well plates feature a surface with optical qualities suited for image analysis

Key Benefits

- Create uniform spheroid formation at large volumes with a simple and easy to use "plug and play" protocol
- No rinsing required prior to seeding
- Generate and culture spheroids in one plate for up to 21 or more days
- Highly reproducible bulk spheroid formation across microcavity wells – from 79 to 15,000+ spheroids per well
- Culture a high density of spheroids in one plate under one culture condition
- Increased signal per well without an increase in spheroid size
- High density format also generates increased data points, enabling image analysis of multiple spheroids vs. one spheroid per well
- Suitable for fluorescent/luminescent assays
- The square well plates are ideal for clonal selection and high magnification imaging of very small clusters



Create a high volume of uniform spheroids under one culture condition with a simple "plug and play" protocol. For more details please refer to our Guidelines for Use (Corning Lit. Code CLS-AN-536).



Corning Elplasia plates are compatible with fluorescent imaging assays. HT29 spheroids expressing GFP and stained with NucRed[®] and Hoechst (4X objective).

Ordering Information

Corning[®] Elplasia[®] Round Bottom Plates

Cat. No.	Description	Number of Spheroids/Well (Average)	Microwell Size (Diameter/Depth)	Qty/Pk	Qty/Cs
4440	Corning Elplasia 6-well round bottom plate, with lid, Ultra-Low Attachment (ULA) surface	2,885	500/400	1	5
4441	Corning Elplasia 24-well round bottom plate, with lid, ULA surface	554	500/400	1	5
4442	Corning Elplasia 96-well round bottom microplate, with lid, ULA surface	e 79	500/400	1	5

Corning Elplasia Square Bottom Type Plates

Cat. No.	Description	Number of Spheroids/Well (Average)	Microwell Size (Diameter/Depth)	Qty/Pk	Qty/Cs
4444	Corning Elplasia 6-well square bottom type adherent plate, with lid	15,796	200/100	1	5
4445	Corning Elplasia 24-well square type adherent plate, with lid	2,934	200/100	1	5
4446	Corning Elplasia 96-well square type adherent microplate, with lid	475	200/100	1	5
4447	Corning Elplasia 384-well square type adherent microplate, with lid	137	200/100	1	5

For more specific information on claims, visit the Certificates page at www.corning.com/lifesciences.

Warranty/Disclaimer: Unless otherwise specified, all products are for research use only. Not intended for use in diagnostic or therapeutic procedures. Corning Life Sciences makes no claims regarding the performance of these products for clinical or diagnostic applications.

6/20 CLS-AC-018 REV1 A4 © 2019, 2020 Corning Incorporated. All rights reserved. LATIN AMERICA grupoLA@corning.com t 55 (11) 3089-7400 t (52-81) 8158-8400

For additional product or technical information, visit www.corning.com/lifesciences or call 800.492.1110. Outside the United States, call +1.978.442.2200 or contact your local Corning sales office.

CORNING

Corning Incorporated

Life Sciences 836 North St. Building 300, Suite 3401 Tewksbury, MA 01876 t 800.492.1110 t 978.442.2200 f 978.442.2476 www.corning.com/lifesciences

ASIA/PACIFIC Australia/New Zealand t 61 427286832 **Chinese Mainland** t 86 21 3338 4338 f 86 21 3338 4300 India t 91 124 4604000

f 91 124 4604099

t 81 3-3586 1996 f 81 3-3586 1291 Korea t 82 2-796-9500 f 82 2-796-9300 Singapore t 65 6572-9740 f 65 6735-2913 Taiwan t 886 2-2716-0338 f 886 2-2516-7500

Japan

For a listing of trademarks, visit www.corning.com/clstrademarks. All other trademarks are the property of their respective owners.

All Other European Countries t +31 (0) 206 59 60 51 f+31 (0) 206 59 76 73

Brazil

Mexico