



Rat IgG2a kappa Isotype Control (eBR2a), Biotin, eBioscience™

Product Details	
Size	100 μg
Host/Isotype	Rat / IgG2a, kappa
Class	Control
Туре	Isotype Control
Clone	eBR2a
Conjugate	Biotin
Form	Liquid
Concentration	0.5 mg/mL
Purification	Affinity chromatography
Storage buffer	PBS, pH 7.2
Contains	0.09% sodium azide
Storage conditions	4° C, store in dark, DO NOT FREEZE!
RRID	AB_470084

Applications	Tested Dilution	Publications
Flow Cytometry (Flow)	Assay-Dependent	-
Control (Ctrl)	Assay-Dependent	-

Product Specific Information

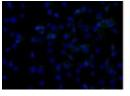
Description: The monoclonal rat IgG2a, kappa is useful as an isotype control immunoglobulin.

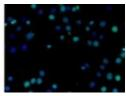
Applications Reported: This rat IgG2a isotype control has been reported for use in immunocytochemistry, immunohistochemistry, flow cytometric analysis, and ELISA.

Applications Tested: This rat IgG2a isotype control has been used by flow cytometric analysis of mouse splenocyte suspension and should be used at the same concentration as the experimental antibody.

Filtration: 0.2 µm post-manufacturing filtered.

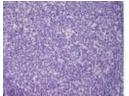
Product Images For Rat IgG2a kappa Isotype Control (eBR2a), Biotin, eBioscience™

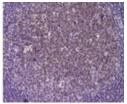




Rat IgG2a kappa Isotype Control (13-4321-82) in ICC/IF

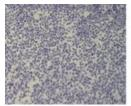
Immunocytochemistry of fixed and permeabilized C2C12 cells stained with 5 μ g/mL of Rat IgG2a K Isotype Control Biotin (left) or 5 μ g/mL of Anti-Mouse/Rat Ki-67 Biotin (right) followed by Streptavidin FITC. Nuclei are stained with DAPI, colocalization of signal with DAPI appears aqua.

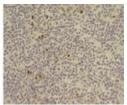




Rat IgG2a kappa Isotype Control (13-4321-82) in IHC (P)

Immunohistochemistry of formalin-fixed paraffin embedded human tonsil tissue using low pH antigen retrieval and stained with 20 μ g/mL Rat IgG2a K Isotype Control Biotin (left) or 20 μ g/mL Anti-Human/Mouse Activation-Induced Cytidine Deaminase (AID) Biotin (right) followed by Avidin HRP and DAB visualization. Nuclei are counterstained with hematoxylin.





Rat IgG2a kappa Isotype Control (13-4321-82) in IHC (P)

Immunohistochemistry on formalin-fixed paraffin embedded human thymus using 20 μ g/mL Rat IgG2a K Isotype Control Biotin (left) or 20 μ g/mL Anti-Human AIRE Biotin (right) followed by streptavidin HRP and DAB visualization. Nuclei are counterstained with hematoxylin.

View more figures on thermofisher.com

□ 12 References

Peptides Targeting Fms-Related Tyrosine Kinase-4 Activate the Function of Natural Killer Cells in Acute Myeloid Leukemia. Int J Stem Cells (2021)

Cytotoxic T cells swarm by homotypic chemokine signalling. Elife (2020)

Enhancing vaccine antibody responses by targeting Clec9A on dendritic cells. NPJ Vaccines (2017)

For Research Use Only. Not for use in diagnostic procedures. Not for resale without express authorization. Products are warranted to operate or perform substantially in conformance with published Product specifications in effect at the time of sale, as set forth in the Production documentation, specifications and/or accompanying package inserts ("Documentation"). No claim of suitability for use in applications regulated by FDA is made. The warranty provided herein is valid only when used by properly trained individuals. Unless otherwise stated in the Documentation, this warranty is limited to one year from date of shipment when the Product is subjected to normal, proper and intended uses. This warranty is limited to one year from date of shipment when the Product is subjected to normal, proper and intended uses. This warranty is great and one son to represent that any Product will conform to such model or sample. NO OTHER WARRANTIES, EXPRESS OR IMPLED, ARE GRANTED INCLUDING WITHOUT LIMITATION, IMPLIED WARRANTIES OF MERCHANTABILITY, FITNESS FOR ANY PARTICULAR PURPOSE, OR NON INFRINGEMENT. BLYER'S EXCLUSIVE REMEDY FOR NON-CONFORMING PRODUCTS DURING THE WARRANTY PERIOD IS LIMITED TO REPAIR, REPLACEMENT OF OR REFUND FOR THE NON-CONFORMING PRODUCT(S) AT SELLER'S SOLE OPTION. THE SELLER'S SOLE OPTION. THE PRODUCTS AND ANAMORE FOR WHICH THEY WERE NOT DESIGNED, OR I(V) IMPROPER STORAGE AND HANDLING OF THE PRODUCTS IN A MANNER FOR WHICH THEY WERE NOT DESIGNED, OR I(V) IMPROPER STORAGE AND HANDLING OF THE PRODUCTS. AS SOLE options of the product or in the documentation accompanying the Product, the Product, the Product is intended for research only and is not to be used for any other purpose, including without limitation, unauthorized commercial uses, in vitro diagnostic uses, or vivo or in vivo therapeutic uses, or any type of consumption to burnan or animals.